

CONVEYOR AND PROCESS BELTS

TECHNICAL DATA SHEET

2M5 U0-U1 blue S A

CODE NA-1069

TYPE

COMPOSITION						
Conveying surface	Material	Polyurethane (TPU)				
	Thickness	0.10 mm <i>0.004 in.</i>				
	Surface pattern	Smooth				
	Colour	Blue				
	Coefficient of friction	HF				
Textile carcass	Material	Polyester (PET)				
	Plies no.	2				
	Weft type	Rigid				
	Material	Fabric with polyurethane (TPU) impregnation				
Driving surface	Thickness	mm in.				
	Surface pattern	Fabric				
	Colour	Light blue				

TECHNICAL SPECIFICATIONS					
Total thickness	1.30	mm	0.05	in.	
Weight		1.30	kg/m²	0.27	lbs./sq.f
Elongation at 1%		6	N/mm	34.0	lbs./in.
Max. admissible pull		12	N/mm	68.5	lbs./in.
Temperature resistance (1)	min.	-20	°C	-4	°F
resistance (1)	max.	100	°C	212	°F
(1) Use of the belt with limit values may reduce its life.					

Minimum radius / diameter (2)

■ Knife edge minimum radius 4 mm 0.16 in.■ Bending roller min. diameter 8 mm 0.31 in.■ Counter-bending roller min. diameter 16 mm 0.63 in.

Coefficient of friction on driving surface

Raw steel sheet
Laminated plastic/wood
Steel roller
Rubberized roller
0.20 [-]
Rubberized roller
0.30 [-]

Max. production width 2000 mm 79 in.

SUITABLE FOR

Food: meat and fish processing Food: biscuits and crackers Food: sweet and salty snacks

Food: chocolate bars

Packaging



FEATURES			
Humidity influence			
Suitable to metal detector			
Permanent antistatic dynamically (UNI EN ISO 21179)			
Static conductivity (UNI EN ISO 284)			
Conveying on skid bed	yes		
Conveying on rollers	yes		
Conveying on skid bed on top and return	no		
Troughed conveying	no		
Swan neck conveying	no		
Inclined conveying	yes		
Accumulators belts	no		
Curved conveyor			

COMPLIANCES

Chemical resistances link

REACH EC 1907/2006 Regulation and Amendments EC 1935/2004 Regulation and Amendments EC 2023/2006 Regulation and Amendments EU 10/2011, 2017/752 Regulation and Amendments FDA (Food and Drug Administration)



5

NOTES

Issue: 16-12-2009 Last Update: 14-12-2018

DISCLAIMER

The information contained in this document describes the features of the CHIORINO product as tested in a laboratory environment at a temperature of +23 degrees °C at 50% relative humidity. It does not necessarily reflect the conditions of industrial use and it does not guarantee the product to be suitable for certain applications. The client remains liable for the proper selection and correct use of the CHIORINO product. CHIORINO cannot be held responsible should damages arise from the use of its products. Necessary alterations to this data can be made without prior notice.

 $^{^{(2)}}$ The above mentioned values depend on the type of CHIORINO joint recommends

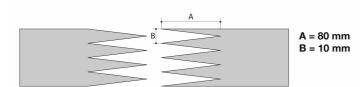


CONVEYOR AND PROCESS BELTS

JOINING TECHNICAL DATA SHEET

CODE NA-1069 TYPE 2M5 U0-U1 S A blue

Recommended joining procedure SINGLE Z



Other joining methods can be used:


Check our general catalogue to get further info on CHIORINO joining methods.

Pressing

Heating press P\PL\PLS

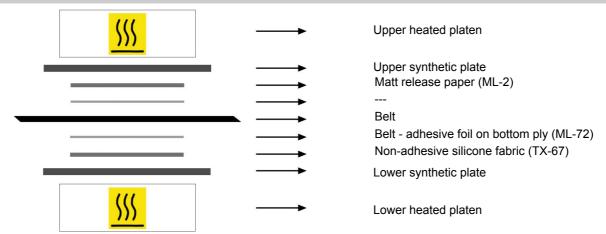
Press settings				
Upper platen temperature	150 °C			
Lower platen temperature	145 °C			
Temperature gauge setting	145 °C			
Curing time in press	3 min.			
Pressure	3 bar			
Film	none			
Cement				

Use the KM330 thermometer to check the effective temperature inside the belt. Place the thermometer gauge as shown by the drawing at side.



- 2. Allow the cooling cycle to be completed before removing the belt from the press.
- A reliable strength of the joint is ensured, providing that temperatures reached by the press are those indicated in the table at side.
 A periodical inspection of the thermostats is recommended, to make sure they function correctly.

Layout of components



Notes

For REINFORCED SINGLE Z JOINT put on the top side of the belt the "TC-552 HP PU S blue reinforced" film.

Issued: 21-10-2009 Last Update: 20-10-2015

DISCLAIMER

The information contained in this document describes the features of the CHIORINO product as tested in a laboratory environment at a temperature of +23 degrees °C at 50% relative humidity. It does not necessarily reflect the conditions of industrial use and it does not guarantee the product to be suitable for certain applications. The client remains liable for the proper selection and correct use of the CHIORINO product. CHIORINO cannot be held responsible should damages arise from the use of its products. Necessary alterations to this data can be made without prior notice.