

CONVEYOR AND PROCESS BELTS

TECHNICAL DATA SHEET

CODE NA-538 TYPE **3M8 U0-U3**

COMPOSITION						
Conveying surface	Material	Polyurethane (TPU)				
	Thickness	0.30 mm <i>0.012 in.</i>				
	Surface pattern	Smooth				
	Colour	Green				
	Coefficient of friction	LF				
Textile carcass	Material	Polyester (PET)				
	Plies no.	3				
	Weft type	Rigid				
Driving surface	Material	Fabric with polyurethane (TPU) impregnation				
	Thickness	mm in.				
	Surface pattern	Fabric				
	Colour	Grey				

TECHNICAL SPECIFICATIONS						
Total thickness	2.20 mm	0.09	in.			
Weight	2.40 kg/m ²	0.49	lbs./sq.f			
Elongation at 1%	10 N/mm	57.0	lbs./in.			
Max. admissible pu	20 N/mm	114.2	lbs./in.			
Temperature resistance (1)	min.	-20 °C	-4	°F		
resistance (1)	max.	100 °C	212	°F		
⁽¹⁾ Use of the belt with limit values may reduce its life.						
Minimum radius / d	iameter ⁽²⁾					

Knife edge minimum radius no

■ Bending roller min. diameter 60 mm 2.36 in. Counter-bending roller min. diameter 80 mm 3.15 in.

 $^{(2)}$ The above mentioned values depend on the type of CHIORINO joint recommends

Coefficient of friction on driving surface

Raw steel sheet 0.20 [-]
Laminated plastic/wood 0.25 [-]
Steel roller 0.20 [-]
Rubberized roller 0.30 [-]

Max. production width 2100 mm 83 in.

SUITABLE FOR

Textile: printing blankets

Packaging

Plastic materials moulding



FEATURES		
Humidity influence		
Suitable to metal detector		
Permanent antistatic dynamically (UNI EN ISO 21179)	yes	
Static conductivity (UNI EN ISO 284)	no	
Conveying on skid bed	yes	
Conveying on rollers	yes	
Conveying on skid bed on top and return	no	
Troughed conveying	no	
Swan neck conveying	yes	
Inclined conveying	no	
Accumulators belts	yes	
Curved conveyor		

COMPLIANCES

Chemical resistances link

REACH EC 1907/2006 Regulation and Amendments EC 1935/2004 Regulation and Amendments EC 2023/2006 Regulation and Amendments EU 10/2011, 2017/752 Regulation and Amendments FDA (Food and Drug Administration)



5

NOTES

R = high transversal stability

Issue: 24-07-2009 Last Update: 12-12-2018

DISCLAIMER

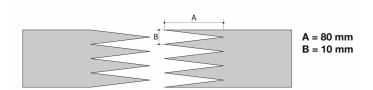
The information contained in this document describes the features of the CHIORINO product as tested in a laboratory environment at a temperature of +23 degrees °C at 50% relative humidity. It does not necessarily reflect the conditions of industrial use and it does not guarantee the product to be suitable for certain applications. The client remains liable for the proper selection and correct use of the CHIORINO product. CHIORINO cannot be held responsible should damages arise from the use of its products. Necessary alterations to this data can be made without prior notice.



JOINING TECHNICAL DATA SHEET

CODE NA-538 TYPE 3M8 U0-U3

Recommended joining procedure SINGLE Z



Other joining methods can be used:

DIAGONAL SINGLE Z DOUBLE Z SKIVED JOINT '2' STEP


Check our general catalogue to get further info on CHIORINO joining methods.

Pressing

Heating press P\PL\PLS

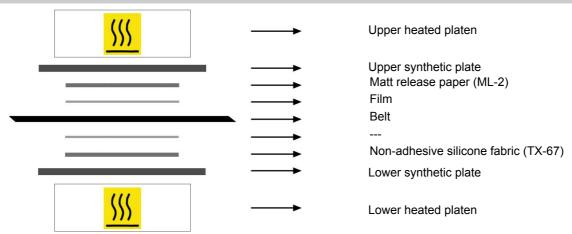
Press settings					
Upper platen temperature	155 °C				
Lower platen temperature	155 °C				
Temperature gauge setting	150 °C				
Curing time in press	min.				
Pressure	2 bar				
Film	TC-31 - Green PU film				
Cement					

Use the KM330 thermometer to check the effective temperature inside the belt. Place the thermometer gauge as shown by the drawing at side.



- 2. Allow the cooling cycle to be completed before removing the belt from the press.
- A reliable strength of the joint is ensured, providing that temperatures reached by the press are those indicated in the table at side.
 A periodical inspection of the thermostats is recommended, to make sure they function correctly.

Layout of components



Notes

Issued: 15-06-2005 Last Update: 30-01-2014

DISCLAIMER

The information contained in this document describes the features of the CHIORINO product as tested in a laboratory environment at a temperature of +23 degrees °C at 50% relative humidity. It does not necessarily reflect the conditions of industrial use and it does not guarantee the product to be suitable for certain applications. The client remains liable for the proper selection and correct use of the CHIORINO product. CHIORINO cannot be held responsible should damages arise from the use of its products. Necessary alterations to this data can be made without prior notice.